Journal of Social Sciences 7 (4): 565-568, 2011 ISSN 1549-3652 © 2011 Science Publications

An Analysis of Performance in Elite Young Cross-Country **Skiing: Classical Style Vs Skate Skiing**

¹Francisco Pradas de la Fuente, ¹Carlos Castellar Otin, ¹Luis Manzano Benito, ¹Jose Manuel Lou Bonafonte, ¹Marta Rapun Lopez, ²Luis Poch Galloso and ³Balint Gheorghe ¹Faculty of Sciences of Health and Sports, University of Zaragoza, Spain ²Technical Center in Winter Sports of Aragon, Spain. ³Faculty of Health, Sports and Human Movement Sciences, University "Vasile Alecsandri" of Bacau, Romania

Abstract: Problem statement: The aim of this study was to assess the differences in the skiing performance of two skiing styles (classical style Vs. skate skiing), in a group of young high-level skiers. Approach: Four high-level male junior cross-country skiers from the Centre of Winter Sports of Aragon (Spain), were selected for this study that was developed during two competitions: 10 km free technique and 10 km classical technique performed in the same circuit and under the same conditions (snow quality, temperature, wind and relative humidity). Physiological variables, maximal and medium heart rate, blood lactate concentration (basal, final and during the recovery, after 2, 4, 6, 8 and 10 min) and medium skiing speed, were analyzed with GPS Garmin Forerruner 305® Heart Rate Pulse and Lactate Dr. Lange analyzer[®]. Normally distributed data (Kolmogorov-Smirnov Test and Shapiro-Wilk) were statistically analyzed with one way ANOVA and t-Test for post-hoc comparisons (p<0.05). No-normally distributed data were analyzed with the Friedman and Wilcoxon Tests (p<0.05). **Results:** No significant differences have been recorded in the medium skiing speed, maximal and medium heart rate between the two styles. The peak heart rate was the same in both styles (188 bpm), although medium heart rate was lower in skate skiing vs. classical skiing (165 bpm Vs. 175 bpm). Blood lactate concentrations recorded significant differences during 4, 6, 8 and 10 min of recovery, being higher in free technique $(12.7\pm1.7; 11.4\pm1.8; 10.4\pm1.4 \text{ and } 8.9\pm1.6 \text{ mmol } L^{-1} \text{ Vs. } 8.7\pm1.3;$ 7.5 \pm 1.6; 6.3 \pm 1.3 and 5.6 \pm 1.1 mmol L⁻¹, respectively). Conclusion: The results of this study suggest that skate skiing generates a higher impact on the cross-country skier than classical skiing, due to higher blood lactate concentrations during 4, 6, 8 and 10 min of recovery. The own characteristics of the free technique may be the reason of the lower mean heart rate.

Key words: Cross-country skiing, classical style, skate skiing, lactate, heart rate

INTRODUCTION

Cross-country skiing is characterized by two different styles: the classical style and the skate skiing. The classical technique consists of alternating arm and legs in a rhythmic way and involves movements of the skis in a parallel direction. Ski skating incorporates a lateral pushing action with one ski while the opposite one maintains a forward glide (Vaananen, 2004). Both styles present maximal, submaximal and continuous efforts of changing intensity as a consequence of the particular orography of the race circuits with flat, up and down hills. These changes also produce variability in the predominant metabolism. Metabolism depends on length competition, although the cross-country skiers maintain efforts greater than anaerobic threshold, keeping the physical activity near to the maximal oxygen consumption. However, the two techniques require different physical and physiological demands on the skier.

The aim of this study was to assess the differences in the performance of cross-country skiing comparing classical versus skate skiing styles in a group of elite young cross-country skiers.

MATERIALS AND METHODS

Four high-level male junior cross-country skiers belonging to the Technical Center of Winter Sports (CETDI, Jaca, Spain) were selected for the study. The

Corresponding Author: Francisco Pradas de la Fuente, Faculty of Sciences of Health and Sports, University of Zaragoza, Spain

average age was 17.7 ± 1.4 years, with a weight of 64.3 ± 6.1 kgs and an average height of 175.5 ± 0.05 cms. The study was performed in the Linza cross-country skiing circuit (Huesca, Spain), during Aragon Cross-country Championship.

During the competition the heart rate was analysed every five seconds, recording the maximal heart rate and the average heart rate. Heart rate was also recorded during recovery after the race, with a watch that includes Global Position System (GPS) and heart rate pulse (Garmin Forerunner[®] 305, USA). This method allows measurements in different orography and complexity will be greatly reduced (Azar and Shafri, 2009). Lactate levels where also analysed by using an absorption method (Dr Lange[®] Photometer LP 450, Berlin, Germany) three hours before the race (basal), immediately after the finishing the skier and after 2, 4, 6, 8 and 10 min of recovery. A 10 μ L capillary blood sample was taken from at the ear lobe for a measurement of blood lactate concentration.

After assessing normal data distribution (Kolmogorov-Smirnov and Shapiro-Wilk tests), data were statistically analyzed with One Way ANOVA and t-Test for post-hoc comparisons (p<0.05). No-normally distributed data were analyzed with the Friedman Test and Wilcoxon Test (p<0.05). The data were analysed with the Statistical Package for Social Science (SPSS[®], Chicago, IL, USA). Results in the text and tables are given as the mean standard ± deviation.

RESULTS

Table 1 summarized the results of the competitive cross-country skiing races (10-km for both techniques). The time recorded for completing the races was of 28:30 min in the skate skiing and 29:29 min in the classical style. Significant differences between the two styles were found in the four different measurements of recovery blood lactate.

Figure 1 shows the average speed of the styles (skate Vs. classical). No significant differences were found between the two styles ($20.64 \pm 0.3 \text{ km h}^{-1} \text{ Vs}$ $20.09 \pm 0.9 \text{ km h}^{-1}$ respectively).

Maximal blood lactate levels are presented in Figure 2. Lactate concentration was higher in skating style vs. classic style (13.7 \pm 2 mmol L⁻¹ Vs. 11.9 \pm 0.8 mmol L⁻¹), although it was not statistically different.

Lactate levels measured during recovery are depicted in Figure 3. Significant differences between the skate and the classicl skiing style were recorded after 4 min (12.7 \pm 1.7 mmol L⁻¹ Vs. 8.7 \pm 1.3 mmol L⁻¹), 6 min (11.4 \pm 1.8 mmol L⁻¹ Vs. 7.5 \pm 1.6 mmol

 L^{-1}), 8 min (10.4 ± 1.4 mmol L^{-1} Vs. 6.3 ± 1.3 mmol L^{-1}) and 10 min (8.9 ± 1.6 mmol L^{-1} Vs. 5.6 ± 1.1 mmol L^{-1}) of recovery, respectively.

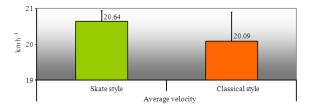


Fig. 1: Comparative to the average speed between the skate style and the classic style

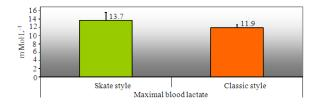


Fig. 2: Comparative to the lactate levels between the skate style and the classic style

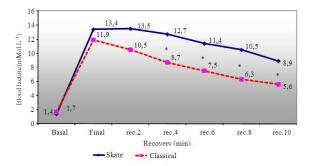


Fig. 3: Comparison of blood lactate curve in skate style and classical before, final and during the event recovery (min. 2, 4, 6, 8 and 10). * Statistical differences (p<0.05)

Table 1: Results of race performance (Skate: skate style, Classic: classic style)

enabble bigle)		
Parameter	Skate	Classical
Average speed (kmh^{-1})	20.64 ± 0.3	20.09 ± 0.8
Maximal HR (b min ⁻¹)	188 ± 8.2	188 ± 5.4
Average HR ($b \min^{-1}$)	164 ± 8.8	175 ± 13.9
Basal blood lactate (mmol L^{-1})	1.4 ± 0.5	1.7 ± 0.4
Maximal blood lactate (mmol L ⁻¹)	13.7 ± 2	11.9 ± 0.8
Recovery blood lactate min. 2 (mmol L ⁻¹)	13.4 ± 1.8	10.5 ± 1.4
Recovery blood lactate min. 4 (mmol L ⁻¹)	12.7 ± 1.7 *	8.7 ± 1.3 *
Recovery blood lactate min. 6 (mmol L ⁻¹)	11.4 ± 1.8 *	$7.5 \pm 1.6 *$
Recovery blood lactate min. 8 (mmol L ⁻¹)	10.4 ± 1.4 *	6.3 ± 1.3 *
Recovery blood lactate min. 10 (mmol L^{-1})	8.9 ± 1.6 *	5.6 ± 1.1 *

*: Statistical differences (p<0.05)

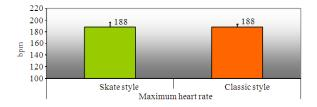


Fig. 4: Comparison of maximum heart rate in skate and classical style

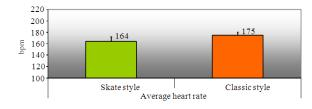


Fig. 5: Comparison of average heart rate in skate and classical style

Figure 4 shows the peak Heart Rate (HR) measured during race. No significant differences were found between classical and skate techniques (skate style: 188 \pm 8.2 vs. classical style: 188 \pm 5.4 beats per minute, respectively). Figure 5 describes the average HR. The average HR was higher in the classic style (175 \pm 13.9 bpm) when compared with the skate style (164 \pm 8.8 bpm), although no significant differences were found between the two styles.

DISCUSSION

The present study evaluated the performance of elite regional young cross-country skiers comparing the ski skating with the classical style techniques during a national race. Several studies investigated the parameters of different skiing techniques, but most of them were performed in the laboratory under simulated race conditions.

The results recorded in this study revealed differences in the performance between both skiing techniques. Although skate and classical styles attained the same maximal HR, low HR during skate skiing may have been recorded in the downhill zones of the circuit, where only the legs were involved. On the other hand, classical style induces higher frequency movements. Similar investigations highlighted these differences in the average heart rate between the two styles (Hoffman and Clifford, 1990; La Roche *et al.*, 2010).

Differences in blood lactate levels have been recorded, although they were not statistically significant. The free technique results in higher blood lactate concentrations than classical technique under similar race conditions. These values suggest a higher skate skiing muscle activity, while in the classical technique a lower number of muscles were involved. Similar blood lactate levels have been reported by La Roche and colleagues (La Roche *et al.*, 2010) during submaximal roller skiing treadmill protocols.

The lactate concentration calculated immediately after finishing the nordic skiing races is 7-14 m⁻¹ (Welde *et al.*, 2003). In this study, the skate skiing and the classical style lactate concentrations after completing the race were $13.4 \pm 1.9 \text{ m}^{-1}$ and $11.98 \pm 0.88 \text{ m}^{-1}$ Mol·L⁻¹ respectively, indicating that the classic technique was more economical than ski skating. Studies on roller skiing performed on a treadmill demonstrate similar results (Hoffman *et al.*, 1990).

Moreover, skate skiing is characterized by a continuous slide producing longer propulsive movements and higher legs strength (Castellar *et al.*, 2006). The classic technique only requires arms to move, while in the skate skiing legs always plays an important role. These differences may be responsible of the higher blood lactate concentration recorded in skate skiing.

At similar lactate concentrations, the skate skiing technique develops a higher speed than the classical style, suggesting the existence of a direct correlation between lactate concentrations and velocity, as other authors pointed out (Vesterinen et al., 2009). In this study, the skate skiing average speed was slightly higher than in the classic style. These values confirm the findings of other investigations where the skate skiing is about 10 and 20-25% faster than classic style (Stray-Gundersen and Ryschon, 1987; Rusko, 2003). However, in this study differences were lower, probably as a consequence of the age, performance level (kinematic and technical modifications) and training experience to the young skiers who participated in the research. This lack of mechanic efficiency and physical development may induce higher instability, alterations and problems in the dynamic coordination skiing, that may improve the fatigue levels in both techniques (Cignetti et al., 2009a; 2009b).

CONCLUSION

The results of this study suggest that skate skiing generates a higher impact on the cross-country skier than classical skiing, due to higher blood lactate concentrations during 4, 6, 8 and 10 min of recovery.

Although the classical style presents higher resting blood lactate levels, the skate skiing recorded higher blood lactate levels during the race.

The own characteristics of the free technique may be the reason of the lower mean heart rate. These preliminary results suggest the skating action is very fast in junior skiers. From a mechanical and physiological point of view, the skate skiing performance is higher than classical style as a consequence the development a higher speed with a lower energy cost.

ACNOWLEDGEMENT

The researchers would like to thank the Centre of Winter Sports of Aragon (Spain) for its collaboration and technical assistance provided during the study.

REFERENCES

- Azar, R.S. and Z.M. Shafri, 2009. Mass structure deformation monitoring using low cost differential global positioning system device. Am. J. Applied Sci., 6: 152-156. DOI: 10.3844/ajassp.2009.152.156.
- Castellar, C., F., Juvilla and J. A. Casajas, 2006. CD Na1 Congreso Internacional de las Ciencias Deportivas.
- Cignetti, F., F. Schema, P.G. Zanone and A. Rouard, 2009a. Dynamics of coordination in cross-country skiing. Hum. Mov. Sci., 28: 204-217. DOI: 10.1016/j.humov.2008.11.002 PMID: 19268379
- Cignetti, F., F., Schema and A. Rouard, 2009b. Effects of fatigue on inter-cycle variability in crosscountry skiing. J. Biomech., 42: 1452-1459. DOI: 10.1016/j.jbiomech.2009.04.012 PMID: 19446817

- Hoffman, M.D. and P.S. Clifford, 1990. Physiological responses to different cross country skiing techniques on level terrain. Med. Sci. Sports Exerc., 22: 841-848. DOI: 10.1249/00005768-199012000-00017 PMID: 2287263
- Hoffman, M.D., P. S., Clifford, P. J. Foley and A. G. Brice, 1990. Physiological responses to different roller skiing techniques. Med. Sci. Sports Exerc., 22: 391-396. PMID: 2381308
- La Roche, D.P., M. Amann and K.W. Rundell, 2010.
 Grade influences blood lactate kinetics during cross-country skiing. J. Strength Condit. Res., 24: 120-127. DOI: 10.1519/JSC.0b013e3181c3b429
 PMID: 19924008
- Rusko, H., 2003. Cross Country Skiing. 1st Edn., Wiley-Blackwell, Mass, Malden, ISBN: 0632055715, pp: 198.
- Stray-Gundersen, J. and T.W. Ryschon, 1987. Economy of skating versus classical rollerskiing. Abstract. Med. Sci. Sports Exerc., 19: S46. DOI: 10.1249/00005768-198704001-00275
- Vaananen, I. 2004. Physiological responses and mood states after daily repeated prolonged exercise. J. Sports Sci. Med., 3: 1-43.
- Vesterinen, V., J. Mikkola, A. Nummela, E. Hynynen and K. Hakkinen, 2009. Fatigue in a simulated cross-country skiing sprint competition. J. Sports Sci., 27: 1069-1077. DOI: 10.1080/02640410903081860 PMID: 19847690
- Welde, B., E. Eversten, V. Heimburg and J.I. Medbo, 2003. Energy cost of free technique and classical cross-country skiing at racing speeds. Med. Sci. Sports Exerc., 35: 818-825. PMID: 12750592